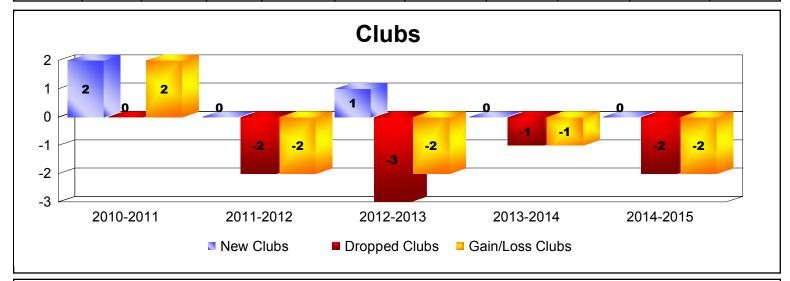
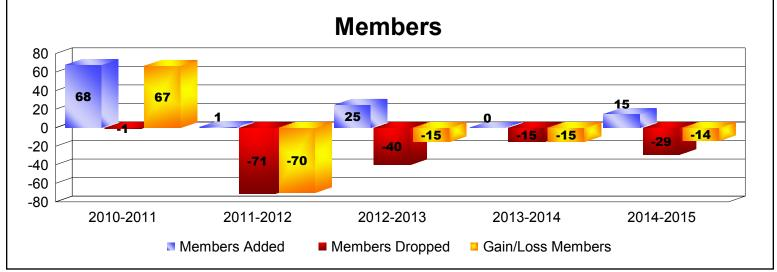
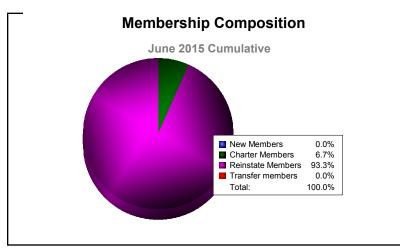
Disbanded DistrictsAs of June 2015 Cumulative

Year	New Clubs	Dropped Clubs	Gain/ Loss Clubs	New Members	Charter Members	Reinstate Members	Transfer Members	Total Member Added	Total Members Dropped	Gain/ Loss Members
2010-2011	2	0	2	1	66	0	1	68	-1	67
2011-2012	0	-2	-2	0	0	1	0	1	-71	-70
2012-2013	1	-3	-2	0	21	4	0	25	-40	-15
2013-2014	0	-1	-1	0	0	0	0	0	-15	-15
2014-2015	0	-2	-2	0	1	14	0	15	-29	-14
Average	1	-2	-1	0	18	4	0	22	-31	-9









MBR0065 Page 1 of 1 7/23/2015 9:12:14AM